### **VARI\*LITE**

### VLZ WASH



The ideal replacement solution to the VL3000 wash light or any other 1,000W to 1,400W lamped professional moving wash light.

The Vari-Lite VLZ Wash can stand alone or is the perfect partner to both the VLZ Spot and Profile luminaires. Utilizing the latest high output LED light engine and an identical CMY-CTO color system to produce stunning colors. The dual fixed color wheel with linear control gives access to Vari-Lite colors and split color combinations. Color shake and color wheel spin control have also been added for more dynmaic color effects. All of this is bundled into a luminaire that produces a staggering 25,000 lumens projected from a large 155mm (6") lens.

The Enhanced Fan control system allows users to choose one of 4 different fan levels to match the output they require for their show, remotely from their console. In addition to the wide zoom range, and making this them most versatile larger wash fixture on the market. Beam-Shaping control can be achieved via 3 different systems used independently of each other; A set of 4 internal barndoors shape the beam and can be rotated ±50° from center. A indexing and rotating lenticular lens can change the beam from round to oblong; 4 different beam edge softness grades are achievable using the beam softening control taking it from a hard edged PC beam to a soft edge fresnel.

From concerts to opera, the combination of the color, beam and fan control makes the VLZ Wash the go-to professional moving wash luminaire for multiple large entertainment applications.



## VLZ WASH

#### **FEATURES & BENEFITS**

- 25,000 lumen output.
- 155mm (6") large aperture wash lens.
- Multiple fan level controls:

Standard

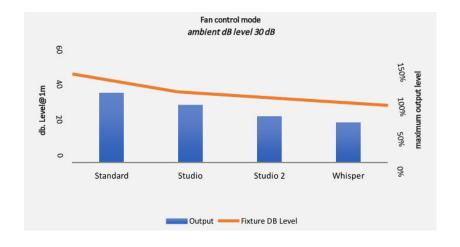
Studio

Studio 2

Whisper

- Camera friendly separate frequency and gamma control of LED array.
- Wide zoom range 7°-50°
- 16-bit dimmer control with 4 selectable curves.
- Full Color mixing and Color effects CYM + CTO 2 color wheels total of 12 fixed color shake and wheel spin functions.
- Beam shaping control masking barndoor system with 4 blades frame rotation ±50 degree either side of center and separate lenticualr lens.
- Beam edge control, from beam to Fresnel
- Fast, accurate and repeatable movement on all functions.
- Two year limited warranty.

VLZ WASH FAN CONTROL MODES						
Mode	Output	Ambient	Fixture dB level	Distance		
Standard	100%	30	51 dB	1m / 3.3ft		
Studio	83%	30	41 dB	1m / 3.3ft		
Studio 2	67%	30	37 dB	1m / 3.3ft		
Whisper	58%	30	33 dB	1m / 3.3ft		



# VARI#LITE

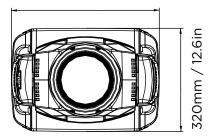
# VLZ WASH

SOURCE					
Туре		LED			
Wattage		620W			
OPTICAL PERFORMANCE					
Lumen output (max.)		25,000			
Color temperature		8000K			
Color temperature output		7000K			
	CRI / Ra	>70			
	Dimming system	Electronic 16-bit			
BEAM					
	Beam angle	7-50°			
COLOR					
Color system		CMY, variable CTO 2 x fixed color wheels			
MOVEMEN	NT				
	Pan / tilt	540° / 270°			
DATA PROTOCOLS					
	Controls	DMX512-A / RDM, Art-Net™			
	DMX channels	52			
POWER					
	Operating voltage	ing voltage 100-240VAC, 50/60Hz			
ENVIRON	MENT	°C	°F		
	Operating temperature	-10-45°	14-113°		
PHYSICALS					
	IP rating	P20			
	Finish	Black			
	Construction	Metal frame, engineering plastic covers			
DIMENSIO	ONS	mm	in		
	HxWxL	458 x 316 x 796	18 x 12.4 x 31.3		
	Hanging centers	682	27.875		
WEIGHT		kg	Ib		
	Weight	39	86		
WARRANTY & APPROBATION					
	Warranty	2 years			
	Approvals / listings	CE, ETL, UL, FCC CSA, RoHS, ISO 9001			

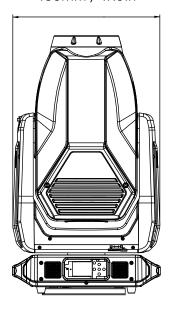
## **VARI\*LITE**

## VLZ WASH

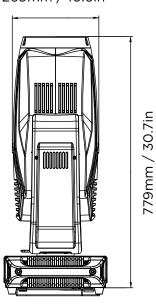
459mm / 18in



456mm / 17.9in



269mm / 10.6in



Luminaire programing kit	PEGASUS
Vari-Lite VLZ automated LED Wash, with barndoor system with input power powerCON connector AC100-240V	26-105-0003-00
VLZ WASH	ORDER CODE

#### © 2018 Signify Holding. All rights reserved.

All trademarks are owned by Signify Holding or their respective owners. The information provided herein is subject to change, without notice. Signify does not give any representation or warranty as to the accuracy or completeness of the information included herein and shall not be liable for any action in reliance thereon. The information presented in this document is not intended as any commercial offer and does not form part of any quotation or contract, unless otherwise agreed by Signify. Data subject to change.

Ref: 26-105-0003-00-SpecSheet-01