



The VL2600 Profile is designed with top-class performance and cost-effective ownership in mind. It produces 19,000 lumens of high color temperature, high contrast light output from its state-of-the-art 550W light engine, with a class-leading zoom range of 7-48°.

It offers a broader choice of saturated colors while maintaining the familiar Vari-Lite color palette from the CMY color system with variable CTO adjustment. Effects features include Iris, two gobo wheels, one fixed color wheel, prism and variable frost. Compact, lightweight, fast and accurate, the VL2600 Profile is engineered to be easy to use, prep and maintain.

A full system lighting solution with dedicated Spot, Wash and Profile fixtures, the VL2600 range combines Vari-Lite quality and performance with the latest LED technology, all engineered to deliver the best possible package to the mid-sized show lighting segment.





FEATURES AND BENEFITS

- Lower power consumption approx. 820W (550W LED engine)
- High output 19,000 lumens
- High color temperature 7200 CCT
- Good color rendering: CRI 81 TM30 Rf/80 Rg/94
- Flat, even beam
- High contrast ratio
- Wide zoom range 7° to <48°
- Color mixing CMY + variable CTO
- Beam shaping Four blade framing system
- Beam reduction Iris
- Compact design 464 x 300 x 715mm. Weight 32kg
- Fast and accurate movement (FP=3s, FT=2s)
- Projected Image:
 - 1 Rotating gobo wheel (7 + open, glass gobos)
 - 1 Fixed gobo wheel (8 + open, glass gobos)
- Spilt-beam effects 1 x 3-facet prism
- Beam diffusion variable frost

LIMITED WARRANTY

Every Vari-Lite product is backed by a minimum 2-year limited warranty against manufacturing defects and workmanship. Refer to the Vari-Lite Limited Warranty Card available at www.vari-lite.com/global/support/warranty for more details.

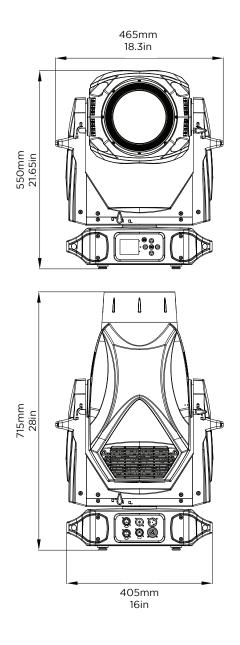


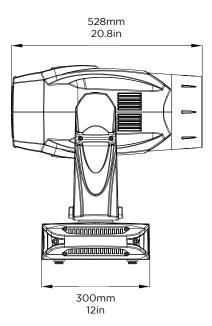
SOURCE			
Туре	LED		
Wattage	550W		
OPTICAL PERFORMANCE	1		
Lumen output (max.)	19,000		
Source color temperature	8000K		
Output color temperature	7200K		
CRI / Ra	82		
тмзо	Rf/80 Rg/94		
Lux 7° beam @ 5m / 16.41ft	49,075	4,559 Fc	
Lux 48° beam @ 5m / 16.41ft	1290	120 Fc	
Lux 7° beam @ 10m / 32.8ft	12,300	1143 Fc	
Lux 48° beam @ 5m / 32.8ft	326	31 FC	
Dimmer / strobe	Electronic 16-bit	·	
BEAM			
Beam angle	7-48°		
IMAGING			
Gobo wheel 1	Glass interchangeable rotation 7 + open		
Gobo wheel 2	Glass interchangeable fixed 8 + open		
Prism	3 facet		
Frost	Medium		
Shutter / framing	4 blades +/-90° rotation		
Iris	Yes		
COLOR			
Color system	CMY, Variable CTO 1 x fixed color wheels 7 + open		
MOVEMENT			
Pan	540°	540°	
Tilt	270°		
Pan / Tilt speed	3.4s / 2.5s		
COOLING			
Fan	Continuous		
Modes	Standard / Studio		
Variable speed fan control by DMX	Yes		



NOISE LEVELS BASE LEVEL 30DB		
1m / 3.3ft Full operation	48.5 Standard mode full ouput db	
Modes	Standard / Studio	
POWER		
Operating voltage	100-240VAC 50/60Hz	
DATA CONNECTIONS		
DMX (RDM)	5-pin XLR In and Thru	
RJ45 data point	In	
DATA PROTOCOLS		
DMX (RDM)	Mode 1 - 46 channels (default mode) Mode 2 - 41 channels	
ArtNET	Yes	
PHYSICALS		
IP rating	IP20	
Finish	Black	
Construction	Metal frame, plastic covers	
ENVIRONMENT	°C	°F
Operating temperature	-10-45°	4-113°
DIMENSIONS	mm	in
H x W x L	464 x 300 x 715	18 x 12 x28
Hanging centers	500	20
WEIGHT	kg	lb
Fixture only	32	70.5
APPROBATIONS		
Approvals / listings	CE, ETL, UL, FCC CSA, RoHS, ISO 9001	









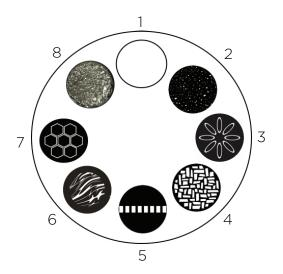
PRODUCT NAME	ORDER CODE
VARI-LITE VL2600 Profile Fixture (Framing) (Includes rails and power input connector, AC100-240V.)	88-105-7270-00
VARI-LITE VL2600 Profile Fixture White body (Framing) (Includes rails and power input connector, AC100-240V.)	88-105-7270-10
Luminaire programming kit	PEGASUS



WHEEL 1

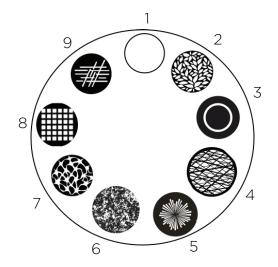
1	Open slot
2	Night sky
3	Circle of ovals
4	Bricked out
5	Punch card
6	Swirl
7	Honeycomb reverse
8	On the rocks*

*glass gag



WHEEL 2

1	Open slot
2	Leafy breakup
3	Medium circle
4	Lattice
5	Radial breakup
6	Dust breakup
7	Neurons
8	Grid
9	Cross bars



©2020 Signify Holding. All rights reserved.

All trademarks are owned by Signify Holding or their respective owners. The information provided herein is subject to change, without notice. Signify does not give any representation or warranty as to the accuracy or completeness of the information included herein and shall not be liable for any action in reliance thereon. The information presented in this document is not intended as any commercial offer and does not form part of any quotation or contract, unless otherwise agreed by Signify. Data subject to change. Ref: 88-105-7270-00-100-v01